# **Outdoor Shades**

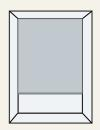
## MEASURING INSTRUCTIONS



## 1. CHOOSE YOUR MOUNT

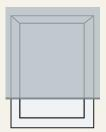
#### Inside:

- Mounted within the window frame
- A clean, uncluttered look
- For mounting depth requirements, refer to our "Specifications" tab online for each product you are ordering



#### Outside:

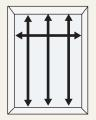
- Shade is mounted to the wall, ceiling or molding around the window
- Makes window area appear larger; helps hide unattractive windows or molding
- Requires at least 2" of flat space above window molding for mounting brackets



### 2. MEASURE YOUR WINDOW

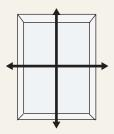
#### Inside:

- Step 1: Measure the inside width at the top of the window. Round down to the nearest 1/8". This is your ordering width.
- Step 2: Measure the height at 3 places: left side, middle and right side. Round up to the nearest ½". Enter the longest measurement on your worksheet. This is your ordering height.
- Note: Outdoor shade fabrics may be at least 1 3%" narrower than your ordering width to allow for the mounting brackets. If this will create too much of a light gap in your window, please consider ordering an outside mount shade.



#### Outside:

- Step 1: Measure the width of the area you want to cover. We recommend adding at least 3 inches (1½" on each side) for maximum light coverage. Enter this width on your worksheet; it is your ordering width and the width of the shade.
- Note: Outdoor shade fabrics may be at least 13%" narrower than your ordering width to allow for the mounting brackets. If this creates too much of a light gap, please add additional width.
- Step 2: Measure the height of the area you want to cover, adding 3 inches if you like. Enter this height on your worksheet; it is your ordering height and the height of your shade.



# Measuring Worksheet



•			•
Window 1			
<ol> <li>Product name:</li> <li>Color name/number:</li> <li>Mount type: Inside</li> </ol>	Outside (circle one)	(always list width first) (circle one)	
Window 2			
<ol> <li>Product name:</li> <li>Color name/number:</li> <li>Mount type: Inside</li> </ol>	Outside (circle one)	(always list width first)	
Window 3			
	Outside (circle one)	(always list width first)(circle one)	
Window 4			
1 D   .	Outside (circle one)	(always list width first)(circle one)	

877-702-5463 blindsgalore.com